Semester 1



U-GLISSE OPERATION

Teachers:

Administrator:

Master SEST:

Franck PERREAU Dorian ALLEGRE Robin VANDEL Nicolas PIOT Olivier CALLIET Patrice MOUNIER

Amélie KINET

The card

Mandatory and NAMED to take lessons et have the access to the transport by bus



http://u-glisse.com/carte-uglisse/

- U-Glisse card, usable all the season:
- Profitable from the first trip to les 2 Alpes.
- You have to order it online and come to U-Glisse committee room at MUSE (on monday, tuesday and wednesday from 12pm to 2pm and from 4pm to 6pm) or at the University Swimming-pool (on thursday and friday
 - from 12pm to 2pm and from 4pm to 6pm) to collect it.



The card

http://u-glisse.com/carte-uglisse/

How can you get your card?

You have to order and pay it online :

For the students who come from UGA Grenoble and Valence, INP & IEP Grenoble : choose the product carte U-Glisse in "mon compte SUAPS" https://suaps-mon-compte.univ-grenoble-alpes.fr

or flash the QR CODE below (just for the UGA students, INP & IEP)



For all the others students : https://www.billetweb.fr/carte-u-glisse-hors-uga2 Box office open or flash the QR CODE below (out of UGA)







S1 TRIPS



SATURDAY 30 nov-07-14 déc

> SUNDAY S 01-08-15 déc Sn

Ski Découverte 0-1-2 Snow expérience 3-4-5 Freestyle

THURSDAY 05-12-19 déc

2-3-4-5

No level 0 and 1

Send an e-mail for the ones who have marks

30 nov et 1er déc 14 et 15 déc jeudis 05-12-19 déc

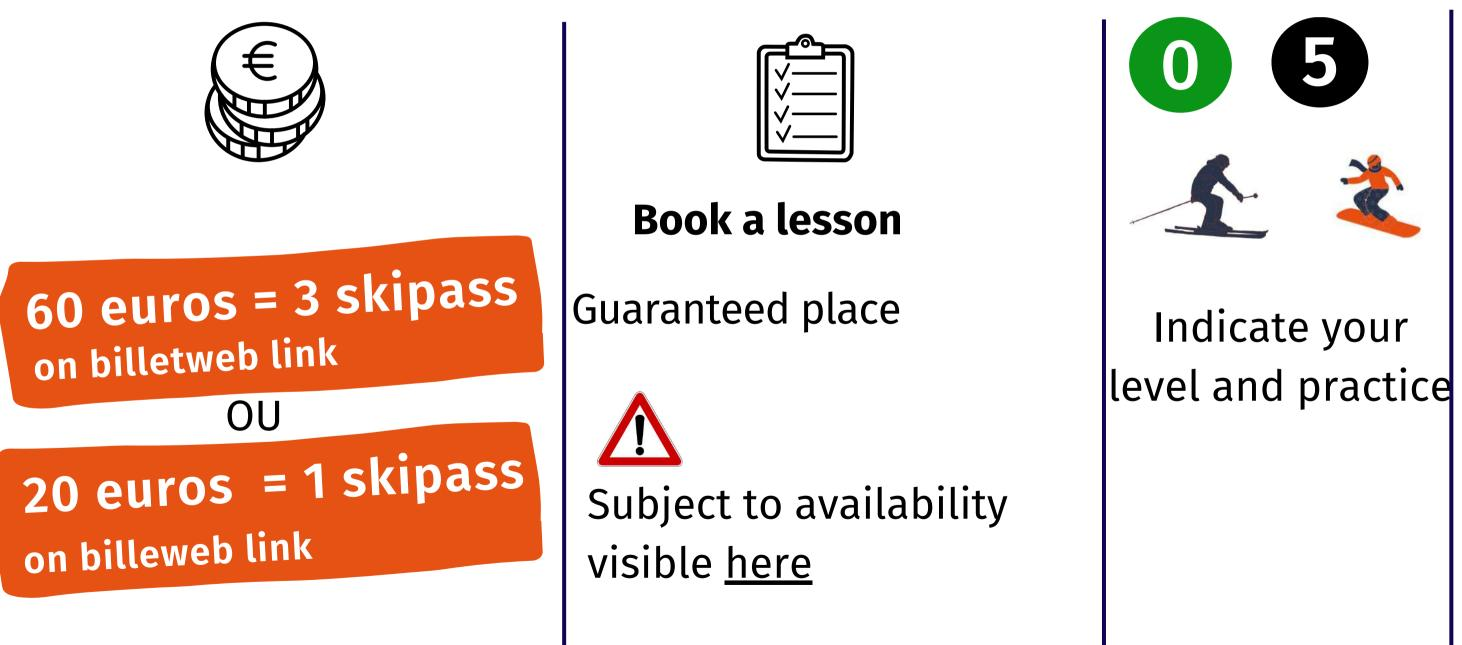


les 2 alpes

07 et 08 déc

Procedure for buying a skipass and booking a lesson via a BILLETWEB link

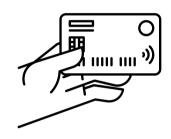
FP no mark



In the event of absence, I will inform the teacher in charge as soon as possible.

*Reserved for UGA students





Skipass given at the start of the course and only valid while on the course.



30 euros = 3 skipass to pay in" mon compte suaps'





Book a lesson

FQ mark

Guaranteed place

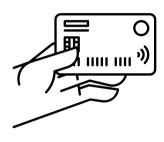
No registration to do because of the mandatory attendance

I inform compulsory my teacher if I'm absent. If it's not done, you will not have a skipass for a retake.





Fill the shared document in order to indicate the practice (ski or snowboard) and the level



Skipass given at the start of the course and only valid while on the course.





Booking here : http://u-glisse.com/transport/

Tickets must be purchased via BilletWeb no later than : Thursday 8pm for Saturday and Sunday, subject to availability, Wednesday 8:30am for Thursday

16 euros

TRANSPORT





The U-Glisse bus stays on site, you will be able to let your belongings (baskets, clothes ...), but the bus is not reachable during the day. Booking here : <u>http://u-glisse.com/transport/</u> There are 2 starts for the U-Glisse bus (be careful to not get the wrong start while you're booking your bus):



7 am place de Verdun (in front of IUT GEA)



or 7:15 am on the Campus at the University Swimming-pool car park.

Return around 6:30 pm - 7 pm

TRANSPORT






Meeting : 8:50 am in front of the tourism office (city centre of 2 Alpes)



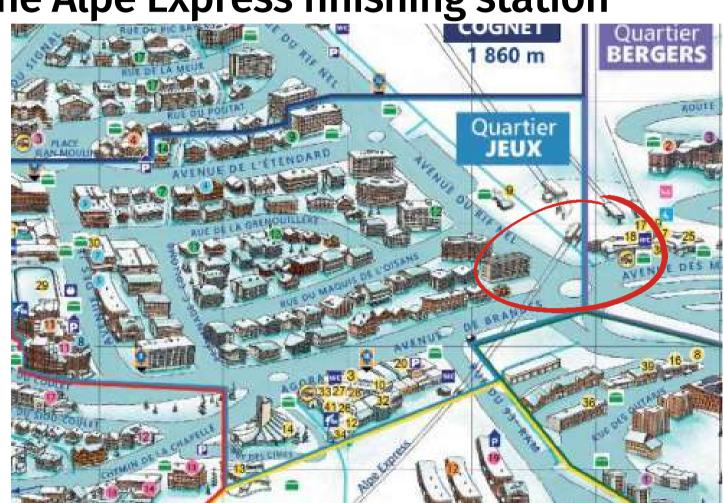
- When you arrive at the meeting point, you go to the banner corresponding to your practice (ski or snowboard) and your level (1 to 5) with your equipment. Then, you wait for the coach calling you.
- You are in class from 9 am to 12:15 pm, then from 1:45 pm to 5 pm (midday break free from 12:15 pm to 1:45 pm).











- When you arrive at the meeting point, you go to the banner corresponding to your practice (ski or snowboard) and your level (1 to 5) with your equipment. Then, you wait for the coach calling you.
- You are in class from 9 am to 12:15 pm, then from 1:45 pm to 5 pm (midday break free from 12:15 pm to 1:45 pm).



- You are in charge of your own equipment. If you need to rent ski (or snowboard) equipment, you have some discount at our partner's shop : Horizon montagne (near to Géant Casino) and Adrénaline (city centre of Grenoble)
- <u>u-glisse.com/partenaires/#Matos</u>
- If you come by our Bus, you don't have the time to rent in the ski resort.
- Make sure you have a snack and water in a backpack, or a meal at Le Saloon (2 alpes).
 - Helmet must be worn at all the times
 - Back protection very much recommended and mandatory in freestyle





EQUIPMENT













nicolas.piot@univ-grenoble-alpes.fr olivier.calliet @univ-grenoble-alpes.fr